Data Sheet FAC4330

50Ω Up to 1W DC to 24GHz



Features

- Small Size (2×2mm DFN package)
- Super Wide bandwidth, DC-24GHz
- Excellent VSWR,1.3:1 typ.
- High Power Handling,1W
- Operating Temperature:-40°C to 85°C

Typical Applications

- 5G
- Test and Measurement
- Radar
- Communication
- Defense



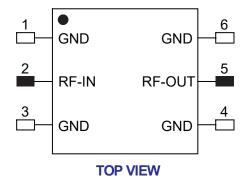






General Description

FAC4330 is absorptive fixed attenuator fabricated using highly reliable GaAs MMIC process. The model operates from DC to 24GHz.It achieves outstanding attenuation accuracy and flatness while maintains excellent VSWR throughout the entire band. The model can also handle input power up to 1W, which makes this model an ideal choice for a wide range of applications.



Notes:

1. This part has passed through 100% RF test.

Data Sheet FAC4330

50Ω Up to 1W DC to 24GHz

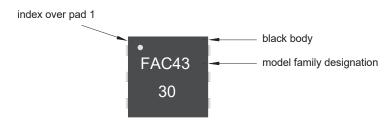


Key Features

Feature	Advantages
WIdeband operation,From DC to 24 GHz	Supports a wide array of applications including 5G, wireless infrastructure, microwave communications, satellite, defense and aerospace, medical broadband and optic applications
Small Size and simple to use (2 mm x 2 mm)	As a single chip solution, the FAC43 series occupies less board space than a lumped element approach, minimizes component count and ensures repeatable performance over wide frequency range.
Wide range of nominal attenuation values (0,1,2,3,4,5,6,7,8,9,10,12,15,20 & 30)	Small increment offering enables circuit designer to change attenuation values without motherboard redesign making the FAC43 series ideal for select at test application.
MCLP™ Package	Low Inductance, repeatable transitions, excellent thermal path make the FAC43 series an ideal solution as an alternative to "do it yourself" lumped element-based approach.

^{*} IPD - Integraded Passive Device.

Product Marking

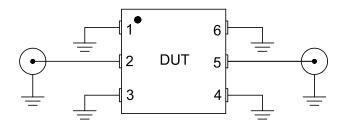


Marking may contain other features or characters for internal lot control

ESD Rating

Human Body Model (HBM): Class 2(Pass 2000V) per ANSI/ESD STM 5.1-2001

Characterization Test Circuit



Block diagram fo Test Circuit used for characterization.

Data Sheet FAC4330

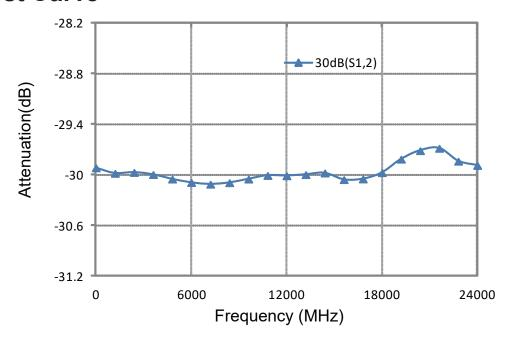
50Ω Up to 1W DC to 24GHz

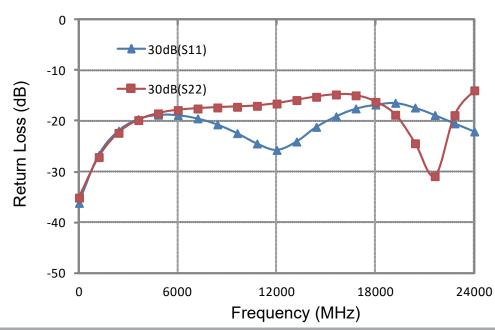


Electrical Specifications at 25° C

Paramter	Freq.Range (GHz)	Min.	Тур.	Max.
Frequency Range	ı	DC	ı	24
Attenuation (dB)	DC-24	29.5	30.0	30.2
Return Loss (dB)	DC-24	15	18	-

Test Curve



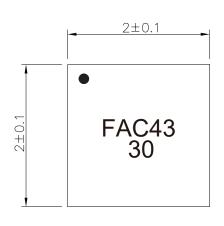


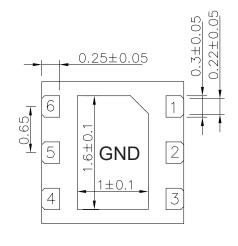
Data Sheet FAC4330

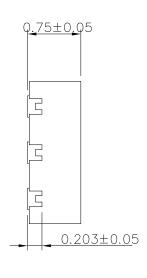
 50Ω Up to 1W DC to 24GHz



Outline Drawing





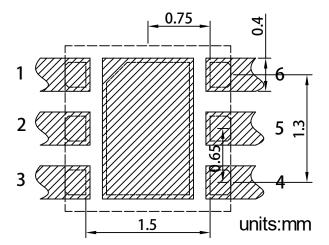


TOP VIEW

BOTTOM VIEW

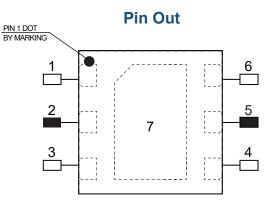
SIDE VIEW

Land Pattern



Recommended Land Pattern Top View

Notes: All dimensions show in millimeters



Notes: 1.Require to add Capacitors of DC Blocker between Pins(with black color) and external circuit to prevent DC signal entry to guranteeparts normal work.

TOP VIEW

2. This part has passed through 100% RF test.

Pin#	Connection	
1	GND	
2	IN	
3	GND	
4	GND	
5	OUT	
6	GND	
7	GND	

Yantel Corporation