

VAS061501*5* **Miniature Variable Attenuator**

International invention patent

Manual Step Attenuator

- DC to 3GHz
- 0 to 15dB in 1dB Step
- 5Watt
- Connector Type:SMA,N,TNC,F,BNC etc. available.

Features

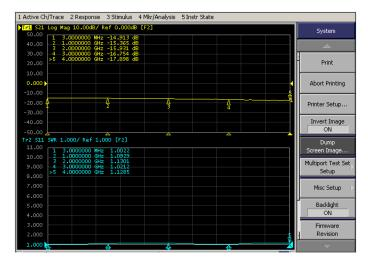
- Using advanced microstrip technology, ultra-small size
- Attenuation values are adjustable in a power-on state, no sudden big reflection.

It adopts an innovative technology, and thus it eliminates sudden big reflection in attenuators when attenuation is being adjusted, preventing the preliminary RF circuit from being burnt, and keeping the system stable

- Step attenuation: 1dB. 2dB. 4dB. 8dB
- 16 attenuation values
- High attenuation accuracy, low insertion loss
- High adjustment accuracy
- Low cost - High Performance
- Adjusting the transmitting (receiving) distance of RF signal precisely. Adjusting accuracy is limited to 5cm.
- Switch repeatability avg.> 10000 operations (5000 cycles) per switch.
- PC(Polycarbonate) Switch, operating temperature of 120°C is available.
- Attenuation values are adjustable in a power-on state, test data can be read continuously, no interruption.

Characteristic

For example the testing curves of VAS061501S5 of 15dB





RoHS

Specifications Frequency Range

Attenuation

Step Value

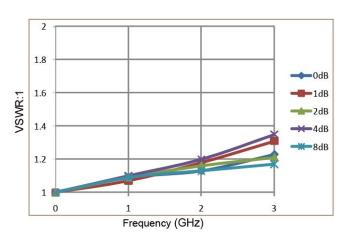
DC to 3GHz 0 to 15dB 1dB Insertion loss at 0dB (typ.) 0.45dB at 1 GHz 0.55dB at 2 GHz 1.10dB at 3 GHz

Attenuation Accuracy (typ.)

0 to +0.50dB at 1GHz
0 to +0.85dB at 2GHz
0 to +1.75dB at 3GHz

Nominal Impedance 50 Ohm Average Power 5 Watt -40℃ to +85℃ **Operating Temperature**

Freq. Range	VSWR(:1)			
(GHz)	Тур.	Max.		
DC to 3	1.25	1.45		



Yantel Corporation Add: 3F, Building 3, Southern District 2 of ZhongGuan Honghualing Industrial Park, Xili, Nanshan, Shenzhen, China Tel: 86-755-8355-1886 Fax: 86-755-8355-2533



VAS061501*5* Miniature Variable Attenuator

International invention patent

2/4

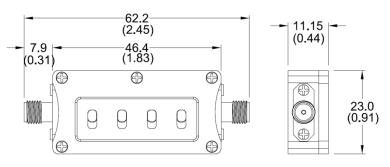
Model No. Description						
VAS	**	**	**	*	*	*
	Туре	Attenuation Range	Step Value	Connector Type	Max. Power	Connector Option
VAS: Step Va	riable Attenua	ator				
<u>Type</u>: 06 repr	esents type n	umber				
Attenuation Range: Maximum attenuation.						
Connector Ty	/pe: S and N	available. S is SMA and	N is N type co	nnector.		
Max. Power:	2 and 5 are a	vailable, currently 2W ar	nd 5W are ava	ilable.		
Connector Options:						
Options	I	0				
1	F	Female/Female				
2	٦	Male/Female				
3	ſ	Male/Male				

Connector Position: "A" represents back connectors, without "A" represents left and right connectors.

Package Outlines

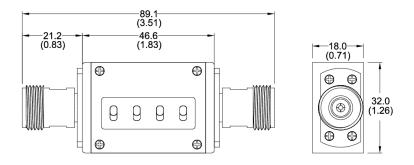
SMA	Conne	ector
-----	-------	-------

Unit:mm(inch)



Package type: S21, Net weight: 24.3g

N-type Connector



Package type: N21, Net weight: 78.8 g

NOTE:

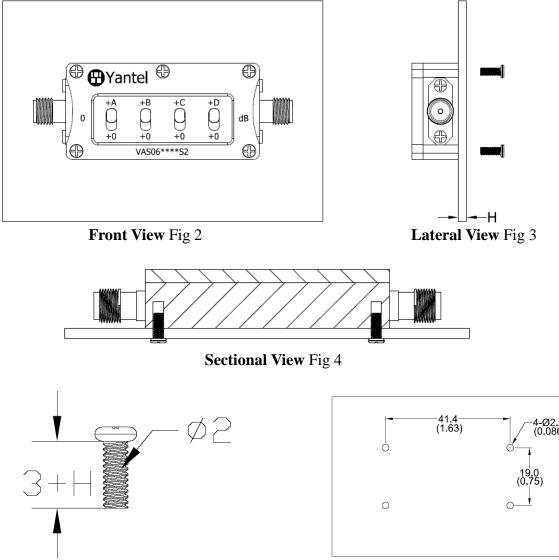
- 1. ALL dimensions shown in mm(tolerance: +/-0.2mm) unless stated otherwise
- 2. RoHS Compliant in accordance with EU Directive(2011/65/EU)



Mounting Instructions: Unit: mm(inch)

This product is panel-mountable via screws.

- Four mounting holes on the product plate. Refer to Fig2, Fig6.
- H represents the thickness of panel. Refer to Fig3, Fig4.
- Recommended length of the screw is 3mm+H. Refer to Fig5.



Recommended length of the screw Fig 5

Mounting holes on user's panel Fig 6


Note:

Attempt to disassemble the product can damage it and void your warranty. In case of any malfunction, please contact your local representative, distributor or the factory immediately.



VAS061501*5* Miniature Variable Attenuator International invention patent

Attention



It is much easier to adjust the switch by tools like plastic screw driver.

4/4