

VAS063501*5* Miniature Variable Attenuator

International invention patent

Manual Step Attenuator

- ◆ DC to 3GHz
- ◆ 0 to 35dB in 1dB Step
- ♦ 5 Watt
- Connector Type:SMA,N,TNC,F,BNC etc. available.

Features

- Using advanced microstrip technology, ultra-small size
- Attenuation values are adjustable in a power-on state, no sudden big reflection.

It adopts an innovative technology, and thus it eliminates sudden big reflection in attenuators when attenuation is being adjusted, preventing the preliminary RF circuit from being burnt, and keeping the system stable

- Step values: 1dB, 2dB, 4dB, 8dB,10dB,10dB
- 36 attenuation values
- High attenuation accuracy, low insertion loss
- High adjustment accuracy
- Low cost High Performance
- Adjusting the transmitting (receiving) distance of RF signal precisely. Adjusting accuracy is limited to 5cm.
- Switch repeatability avg.> 10000 operations (5000 cycles) per switch.
- PC(Polycarbonate) Switch, operating temperature of 120°C is available.
- Attenuation values are adjustable in a power-on state, test data can be read continuously, no interruption.



Specifications

Frequency Range DC to 3GHz
Attenuation 0 to 35dB
Step Value 1dB
Insertion loss at 0dB (typ.)

0.50dB at 1 GHz 0.90dB at 2 GHz 1.30dB at 3 GHz

Attenuation Accuracy (typ.)

0 to +0.60dB at 1GHz 0 to +1.30dB at 2GHz 0 to +2.00dB at 3GHz

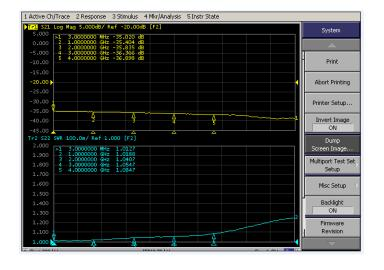
Nominal Impedance 50 Ohm
Average Power 5 Watt

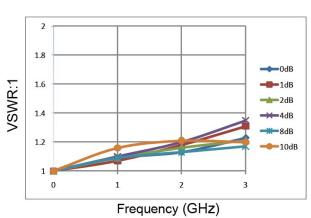
Operating Temperature -40°C to +85°C

Freq. Range (GHz)	VSWR(:1)	
	Тур.	Max.
DC to 3	1.25	1.45

Characteristic

For example the testing curves of VAS063501S52 of 35dB







VAS063501*5* Miniature Variable Attenuator

International invention patent

Model No. Description

VAS __** __* __* __* __* __* __* __*

Type Attenuation Range Step Value Connector Type Max. Power Connector Option

VAS: Step Variable Attenuator

Type: 06 represents type number

Attenuation Range: Maximum attenuation.

Connector Type: S and N available. S is SMA and N is N type connector. **Max. Power:** 2 and 5 are available, currently 2W and 5W are available.

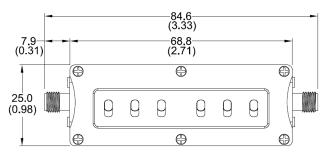
Connector Options:

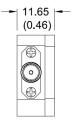
Options	Ю
1	Female/Female
2	Male/Female
3	Male/Male

Connector Position: "A" represents back connectors, without "A" represents left and right connectors.

Package Outlines

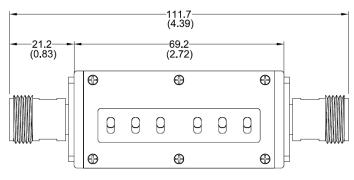
SMA Connector Unit: mm (inch)

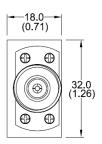




Package type: S21, Net weight: 37g

N-type Connector





Package type: N21, Net weight: 144g

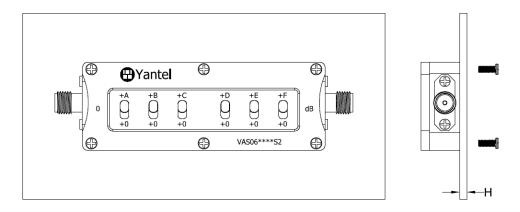
NOTE:

- ALL dimensions shown in mm(tolerance: +/-0.2mm) unless stated otherwise
- 2. RoHS Compliant in accordance with EU Directive(2011/65/EU)

Mounting Instructions:

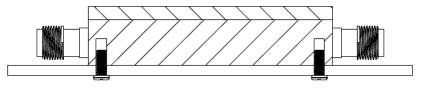
This product is panel-mountable via screws.

- Four mounting holes on the product plate. Refer to Fig2, Fig6.
- H represents the thickness of panel. Refer to Fig3, Fig4.
- Recommended length of the screw is 3mm+H. Refer to Fig5.

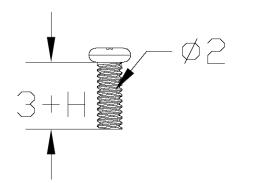


Front View Fig 2

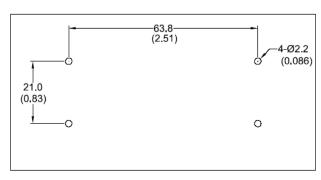
Lateral View Fig 3



Sectional View Fig 4



Recommended length of the screw Fig 5




Mounting holes on user's panel Fig 6

Note:

Attempt to disassemble the product can damage it and void your warranty. In case of any malfunction, please contact your local representative, distributor or the factory immediately.

VAS063501*5* Miniature Variable Attenuator International invention patent

Attention



It is much easier to adjust the switch by tools like plastic screw driver.

For detailed performance specs & shopping online see Yantel web site : www.yantel-corp.com