

# VAS064010\*2\* Miniature Variable Attenuator International invention patent

#### **Manual Step Attenuator**

- ◆ DC to 6GHz
- ◆ 0 to 40dB in 10dB Step
- 2 Watt
- Connector Type:SMA,N,TNC,F,BNC etc. available.

# 



#### **Features**

- Using advanced microstrip technology, ultra-small size
- Attenuation values are adjustable in a power-on state, no sudden big reflection.

It adopts an innovative technology, and thus it eliminates sudden big reflection in attenuators when attenuation is being adjusted, preventing the preliminary RF circuit from being burnt, and keeping the system stable

- Step values: 10dB, 10dB, 10dB
- 5 attenuation values
- High attenuation accuracy, low insertion loss
- High adjustment accuracy
- Low cost High Performance
- Adjusting the transmitting (receiving) distance of RF signal precisely. Adjusting accuracy is limited to 5cm.
- Switch repeatability avg.> 10000 operations (5000 cycles) per switch.
- PC(Polycarbonate) Switch, operating temperature of 120°C is available.
- Attenuation values are adjustable in a power-on state, test data can be read continuously, no interruption.

#### **Specifications**

Frequency Range DC to 6GHz
Attenuation 0 to 40dB
Step Value 10dB

Insertion loss at 0dB 1.1dB at 3GHz (typical) 1.8dB at 4GHz
Attenuation Accuracy 0 to +2dB at 4GHz (typical) 0 to +3dB in 4 to 6GHz

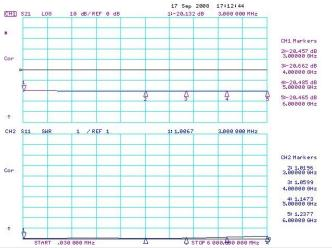
Nominal Impedance 50 Ohm Average Power 2 Watt

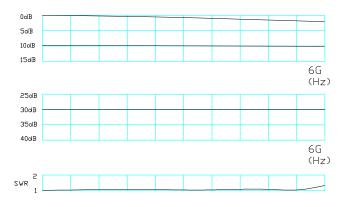
Operating Temperature  $-40\,^{\circ}\mathrm{C}$  to  $+85\,^{\circ}\mathrm{C}$ 

FREQ. RANGE (GHz)	Typical SWR(:1)	Maximum SWR(:1)
DC to 4	1.1	1.2
4 to 6	1.2	1.3

#### Characteristic

For example the testing curves of VAS064010S22 of 20dB





**Yantel Corporation** 

Add: 3F, Building 3, Southern District 2 of ZhongGuan Honghualing Industrial Park, Xili, Nanshan, Shenzhen, China Tel: 86-755-8355-1886 Fax: 86-755-8355-2533



### VAS064010\*2\* Miniature Variable Attenuator

International invention patent

#### Model No. Description

<u>VAS</u>: Step Variable Attenuator
<u>Type</u>: 06 represents type number

Attenuation Range: Maximum attenuation.

<u>Connector Type</u>: S and N available. S is SMA and N is N type connector. <u>Max. Power</u>: 2 and 5 are available, currently 2W and 5W are available.

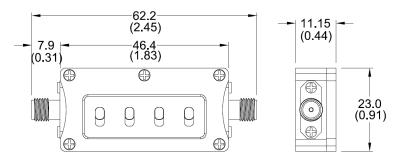
#### **Connector Options:**

Options	Ю
1	Female/Female
2	Male/Female
3	Male/Male

Connector Position: "A" represents back connectors, without "A" represents left and right connectors.

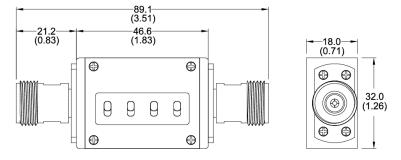
#### **Package Outlines**

#### SMA Connector Unit:mm(inch)



Package type: S21, Net weight: 24.3g

#### N-type Connector



Package type: N21, Net weight: 78.8 g

#### NOTE:

- 1. ALL dimensions shown in mm(tolerance: +/-0.2mm) unless stated otherwise
- 2. RoHS Compliant in accordance with EU Directive(2011/65/EU)

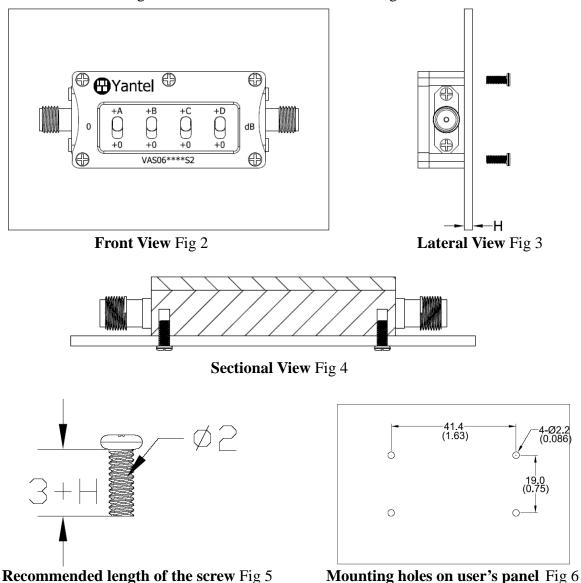
### VAS064010\*2\* Miniature Variable Attenuator

International invention patent

#### Mounting Instructions: Unit: mm(inch)

This product is panel-mountable via screws.

- Four mounting holes on the product plate. Refer to Fig2, Fig6.
- H represents the thickness of panel. Refer to Fig3, Fig4.
- Recommended length of the screw is 3mm+H. Refer to Fig5.




#### Note:

Attempt to disassemble the product can damage it and void your warranty. In case of any malfunction, please contact your local representative, distributor or the factory immediately.



# VAS064010\*2\* Miniature Variable Attenuator International invention patent

#### **Attention**



It is much easier to adjust the switch by tools like plastic screw driver.