

VAS064402*2*

Miniature Variable Attenuator

International invention patent

Manual Step Attenuator

- DC to 4GHz
- 0 to 44dB in 2dB Step
- 🔶 2 Watt
- Connector Type:SMA,N,TNC,F,BNC etc. available.

Features

- Using advanced microstrip technology, ultra-small size
- Attenuation values are adjustable in a power-on state, no sudden big reflection.

It adopts an innovative technology, and thus it eliminates sudden big reflection in attenuators when attenuation is being adjusted, preventing the preliminary RF circuit from being burnt, and keeping the system stable

- Step values: 2dB, 4dB, 8dB, 10dB,10dB, 10dB
- 23 attenuation values
- High attenuation accuracy, low insertion loss
- High adjustment accuracy
- Low cost High Performance
- Adjusting the transmitting (receiving) distance of RF signal precisely. Adjusting accuracy is limited to 5cm.
- Switch repeatability avg.> 10000 operations (5000 cycles) per switch.
- PC(Polycarbonate) Switch, operating temperature of 120°C is available.
- Attenuation values are adjustable in a power-on state, test data can be read continuously, no interruption.

Characteristic

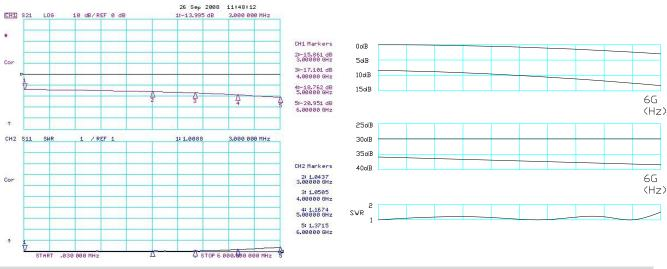
For example the testing curves of VAS064402S22 of 14dB



Specifications

Frequency Range	DC to 4GHz
Attenuation	0 to 44dB
Step Value	2dB
Insertion loss at 0dB	1.2dB at 3GHz
Attenuation Accuracy	0 to +1.8dB at 3GHz
(typical)	0 to +3dB at 4GHz
Nominal Impedance	50 Ohm
Average Power	2 Watt
Operating Temperature	-40℃ to +85℃

FREQ. RANGE (GHz)	Typical SWR(:1)	Maximum SWR(:1)
DC to 4	1.2	1.3



Yantel Corporation

Add: 3F, Building 3, Southern District 2 of ZhongGuan Honghualing Industrial Park, Xili, Nanshan, Shenzhen, China Tel: 86-755-8355-1886 Fax: 86-755-8355-2533

For detailed performance specs & shopping online see Yantel web site : www.yantel-corp.com 1 / 4



VAS064402*2* Miniature Variable Attenuator

Max. Power

International invention patent

Connector Option

Model No. Description

Attenuation Range

VAS: Step Variable Attenuator

Type: 06 represents type number

Attenuation Range: Maximum attenuation.

Connector Type: S and N available. S is SMA and N is N type connector.

Max. Power: 2 and 5 are available, currently 2W and 5W are available.

Connector Options:

Options	ю
1	Female/Female
2	Male/Female
3	Male/Male

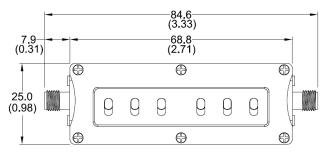
Connector Position: "A" represents back connectors, without "A" represents left and right connectors.

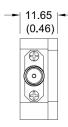
Step Value

Connector Type

Package Outlines

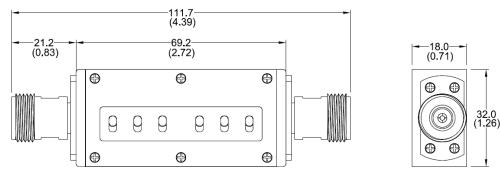
SMA Connector Unit : mm (inch)





Package type: S21, Net weight: 37g

N-type Connector



Package type: N21, Net weight: 144g

NOTE:

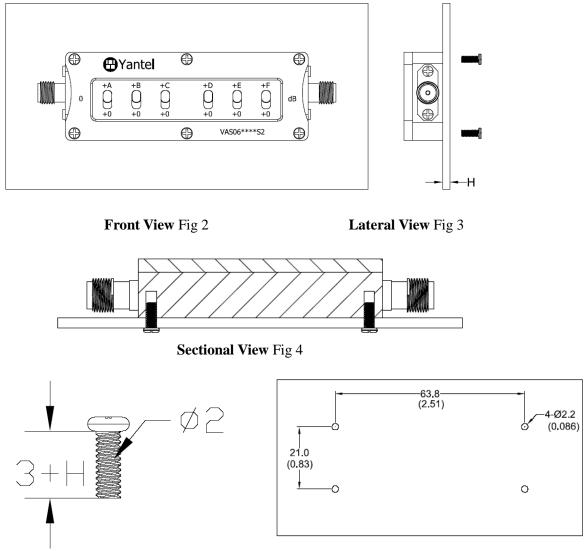
- ALL dimensions shown in mm(tolerance: +/-0.2mm) unless stated otherwise 1.
- 2. RoHS Compliant in accordance with EU Directive(2011/65/EU)



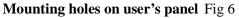
Mounting Instructions:

This product is panel-mountable via screws.

- Four mounting holes on the product plate. Refer to Fig2, Fig6.
- H represents the thickness of panel. Refer to Fig3, Fig4.
- Recommended length of the screw is 3mm+H. Refer to Fig5.



Recommended length of the screw Fig 5




Note:

Attempt to disassemble the product can damage it and void your warranty. In case of any malfunction, please contact your local representative, distributor or the factory immediately.



VAS064402*2* Miniature Variable Attenuator International invention patent

Attention



It is much easier to adjust the switch by tools like plastic screw driver.