

VAS067203*5* Miniature Variable Attenuator

International invention patent

Manual Step Attenuator

- DC to 3GHz
- 0 to 72dB in 3dB Step
- 5 Watt
- Connector Type:SMA,N,TNC,F,BNC etc. available.

Features

- Using advanced microstrip technology, ultra-small size
- Attenuation values are adjustable in a power-on state, no sudden big reflection.

It adopts an innovative technology, and thus it eliminates sudden big reflection in attenuators when attenuation is being adjusted, preventing the preliminary RF circuit from being burnt, and keeping the system stable

- 25 attenuation values
- High attenuation accuracy, low insertion loss
- High adjustment accuracy
- Low cost High Performance
- Adjusting the transmitting (receiving) distance of RF signal precisely. Adjusting accuracy is limited to 5cm.
- Switch repeatability avg.> 10000 operations (5000 cycles) per switch.
- PC(Polycarbonate) Switch, operating temperature of 120°C is available.
- Attenuation values are adjustable in a power-on state, test data can be read continuously, no interruption.

Characteristic

For example the testing curves of VAS067203S22 of 72dB





RoHS

Specifications

Frequency Range	DC to 3GHz
Attenuation	0 to 72dB
Step Value	3dB
Insertion loss at 00	dB (typ.)
	0.55dB at 1 GHz
	1.10dB at 2 GHz
	1.50dB at 3 GHz

Attenuation Accuracy (typ.)

-3.0dB at DC to 1GHz \pm 1.0dB at 1 to 2GHz 0 to +1.0dB at 2 to 3GHz

Nominal Impedance 50 Ohm **Average Power** 5 Watt **Operating Temperature** -40℃ to +85℃

	VSWR(:1)		
Freq. Range (GHz)	Тур.	Max.	
DC to 3	1.20	1.4	

Yantel Corporation Southern District 2 of ZhongGuan Honghualing Industrial Park, Xili, Nanshan, Shenzhen, China Add: 3F, Building 3, Tel: 86-755-8355-1886 Fax: 86-755-8355-2533



VAS067203*5* Miniature Variable Attenuator

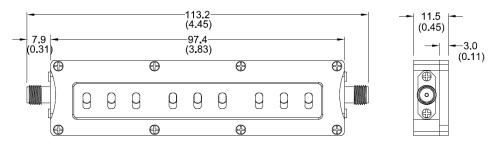
International invention patent

Model No. Description									
VAS	**	**	**	*	*	*			
	Туре	Attenuation Range	Step Value	Connector Type	Max. Power	Connector Option			
VAS: Step Va	ariable Atten	uator							
<u>Type</u> : 06 rep	resents type	number							
Attenuation	Range: Max	kimum attenuation.							
Connector 1	Type: S and	N available. S is SMA and	N is N type co	onnector.					
Max. Power:	2 and 5 are	available, currently 2W ar	nd 5W are ava	ilable.					
Connector C	Options:								
Option	s	Ю							
1		Female/Female							
2		Male/Female							
3		Male/Male							

Connector Position: "A" represents back connectors, without "A" represents left and right connectors.

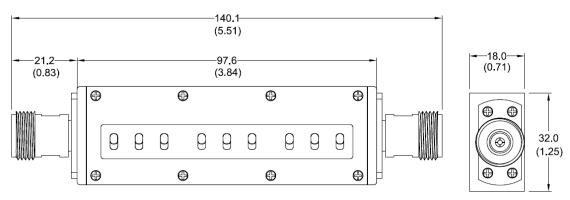
Package Outlines

SMA Connector Unit : mm (inch)



Package type: S21, Net weight: 50.2g

N-type Connector



Package type: N21, Net weight: 195g

NOTE:

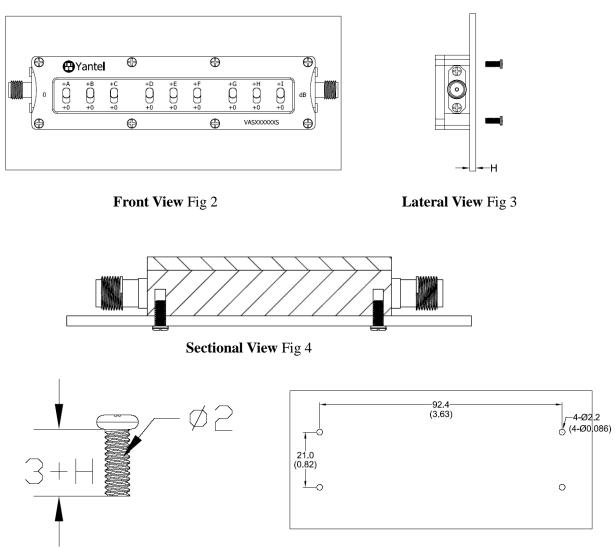
- 1. ALL dimensions shown in mm(tolerance: +/-0.2mm) unless stated otherwise
- 2. RoHS Compliant in accordance with EU Directive(2011/65/EU)



Mounting Instructions:

This product is panel-mountable via screws.

- Four mounting holes on the product plate. Refer to Fig2, Fig6.
- H represents the thickness of panel. Refer to Fig3, Fig4.
- Recommended length of the screw is 3mm+H. Refer to Fig5.



Recommended length of the screw Fig 5


Mounting holes on user's panel Fig 6

Note:

Attempt to disassemble the product can damage it and void your warranty. In case of any malfunction, please contact your local representative, distributor or the factory immediately.



Attention



It is much easier to adjust the switch by tools like plastic screw driver.