

VAS076501*5* Miniature Variable Attenuator International invention patent

Manual Step Attenuator

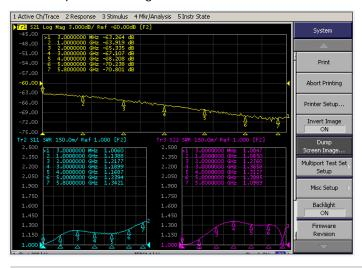
- ◆ DC to 5.8GHz
- ◆ 0 to 65dB in 1dB Step
- ◆ 5 Watt
- ◆ Connector Type: SMA,N,TNC,F,BNC etc. available

Features

- Using advanced microstrip technology, ultra-small size
- Attenuation values are adjustable in a power-on state, no sudden big reflection.
 - It adopts an innovative technology, and thus it eliminates sudden big reflection in attenuators when attenuation is being adjusted, preventing the preliminary RF circuit from being burnt, and keeping the system stable
- Step values 1dB, 2dB, 4dB, 8dB,10dB,10dB,10dB, 10dB
- 66 attenuation values
- High attenuation accuracy, low insertion loss
- High adjustment accuracy
- Low cost High Performance
- Adjusting the transmitting (receiving) distance of RF signal precisely. Adjusting accuracy is limited to 5cm.
- Switch repeatability avg.> 10000 operations (5000 cycles) per switch.
- PC(Polycarbonate) Switch, operating temperature of 120°C is available.
- Attenuation values are adjustable in a power-on state, test data can be read continuously, no interruption.

Characteristic

For example the testing curves of VAS076501N5 of 65dB









Specifications

Frequency Range DC to 5.8GHz
Attenuation 0 to 65dB
Step Value 1dB
Insertion loss at 0dB (typ.)

2.0dB in DC to 4GHz 2.8dB in 4 to 5GHz 3.5dB in 5 to 5.8GHz

Attenuation Accuracy (typ.)

-2.0dB~3dB in DC to 4GHz 4.5dB in 4 to 5GHz -1dB~6.0dB in 5 to 5.8GHz

Average Power 5 Watt Operating Temperature $-40\,^{\circ}\mathrm{C}$ to $+85\,^{\circ}\mathrm{C}$

Freq. Range (GHz)	VSWR(:1)	
	Тур.	Max.
DC to 4	1.25	1.5
4 to 5.8	1.35	1.65



VAS076501*5* Miniature Variable Attenuator

International invention patent

Model No. Description

<u>VAS</u>: Step Variable Attenuator
<u>Type</u>: 07 represents type number

Attenuation Range: Maximum attenuation.

<u>Connector Type</u>: S and N available. S is SMA and N is N type connector. <u>Max. Power</u>: 2 and 5 are available, currently 2W and 5W are available.

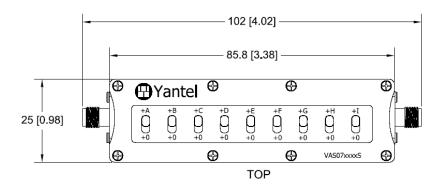
Connector Options:

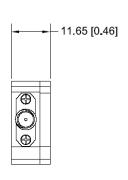
Options	IO
1	Female/Female
2	Male/Female
3	Male/Male

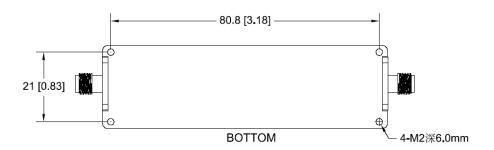
Connector Position: "A" represents back connectors, without "A" represents left and right connectors.

Package Outlines

S-type Connector Unit:mm(inch)





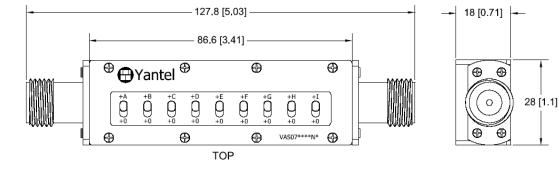


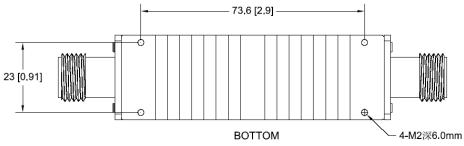
Package type: S51

VAS076501*5* Miniature Variable Attenuator

International invention patent

N-type Connector






Package type: N51

NOTE:

- 1. ALL dimensions shown in mm(tolerance: +/-0.2mm) unless stated otherwise
- 2. RoHS Compliant in accordance with EU Directive(2011/65/EU)

Attention



It is much easier to adjust the switch by tools like plastic screw driver.

Rev A3.0



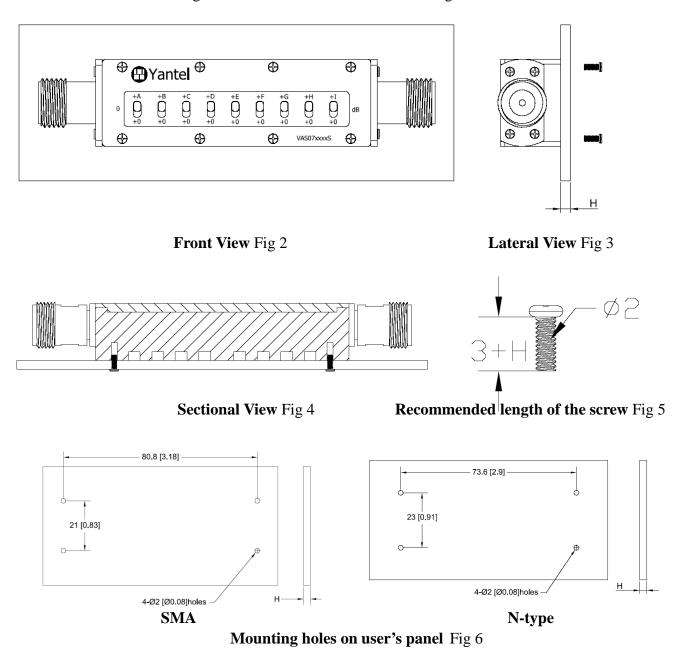
VAS076501*5* Miniature Variable Attenuator

International invention patent

Mounting Instructions: Unit: mm(inch)

This product is panel-mountable via screws.

- Four mounting holes on the product plate. Refer to Fig2, Fig6.
- H represents the thickness of panel. Refer to Fig3, Fig4.
- Recommended length of the screw is 3mm+H. Refer to Fig5.



Note:

Attempt to disassemble the product can damage it and void your warranty. In case of any malfunction, please contact your local representative, distributor or the factory immediately.